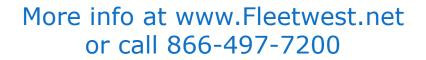
## Transferable vs. Traditional Bolt-on Service Body

Transferability Changes Everything





1320 S. Priest Dr. Ste. 101 Tempe, AZ 85281

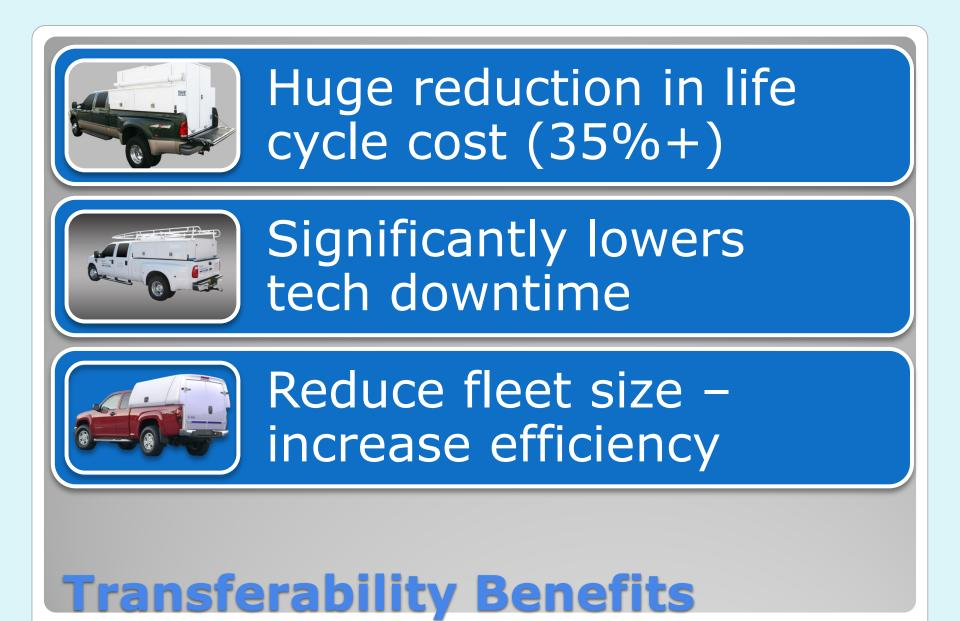


Transferable Load'N'Go® with 1000# capacity pull-out drawer (60 cu. ft. secure storage) on Dodge Ram 2500 HD



Traditional Bolt-on Service Body without pull-out drawer (45 cu. Ft.) Chevy w/XW9 Pickup Box Delete + spare tire.







Higher residual value for pickup truck vs service body



Lower Total Vehicle Requirement – less spare up-fitted vehicles



**GREEN** – use one tool box for multiple vehicles

### **Lower Life-cycle Cost**



Can utilize short term leased pickup trucks as needed

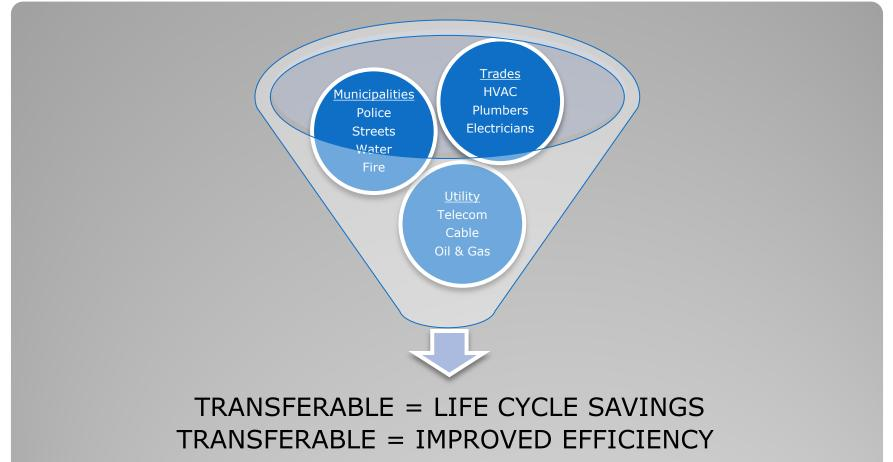


Lead time for up-fit reduced – 1 hour vs MONTHS



Technician Satisfaction – tool box is organized "their way"

#### **Increased Flexibility Lower Downtime**



TRANSFERABLE = UNIVERSAL FIT FORD, CHEVY, DODGE



# Maintenance Vehicles and Repairs <sup>reduced</sup>

### New and Replacement Vehicles

#### **Improve Fleet Efficiencies**



Load'N'Go® models that fit standard size 1/2 ton pickup trucks

•Load'N'Go® Sportsman (long and short bed models)



Load'N'Go® Security Top (removable) models that fit standard <sup>3</sup>/<sub>4</sub> ton pickup trucks •Load'N'Go Security Top (long and short bed models)



Load'N'Go® TSS models that fit standard size 1 ton pickup trucks •Load'N'Go TSS (long bed models only)



Most Load'N'Go® models are in stock ready for IMMEDIATE DELIVERY Most Durashell models are built and ready for customization or immediate shipment.

#### **Availability**

#### Get a quote at www.Fleetwest.net